Android – Static Analysis 2

REVERSE ENGINEERING

deti universidade de aveiro departamento de eletrónica, telecomunicações e informática

João Paulo Barraca

Native Applications

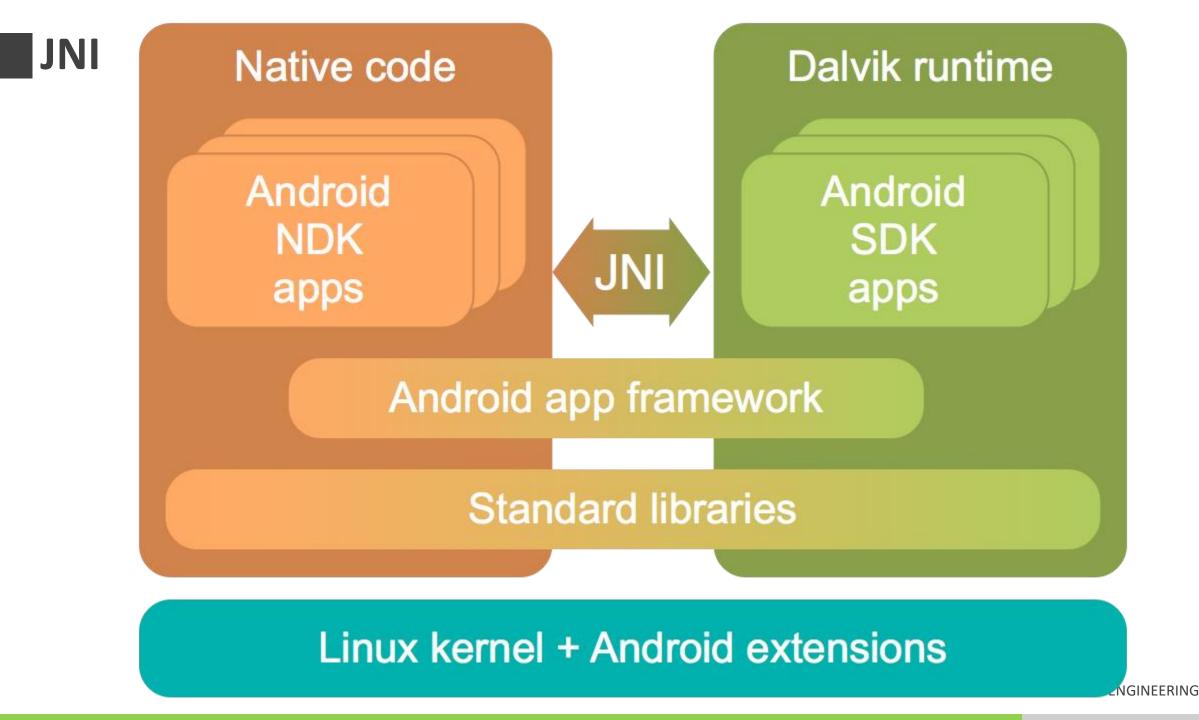


Native Applications

- Apps developed with OS provider's language and frameworks.
 Java, Kotlin, Ojective-C, Swift
- Android applications are compiled and packaged with resources
 - Reversing such app can be done to Java (JADX) or Smali (apktool)
- Can access all API's made available by OS vendor.
- But...
 - SDK's are platform-specific.
 - Each mobile OS comes with its own unique tools and GUI toolkit.
 - Developing a world wide app requires multiple implementations

Java Native Interface

- Java applications can call functions from external libraries
 - Libraries can be implemented in Java, and packaged as classes
 - Libraries can also be implemented in any other language
 - Providing that an interfaces allows serialization and name resolution
- JNI: allows the definition of Java methods, whose implementation is present in native code
 - When a method is invoked, the objects are serialized, and the respective native symbol is loaded and the code executed.
 - There is a penalty due to serialization, but also a performance boost due to native code execution.
 - References:
 - JNI Functions (oracle.com)
 - <u>Contents (oracle.com)</u>
- Standard mechanism for Java (not specific for android)



Android Native Development Kit (NDK)

- Provides a Dev. Kit allowing C/C++ applications to access Android resources
 - Similar to the standard SDK available to Java applications
- Developers may choose how to develop application code
 - Java: faster development and richer API
 - Native: faster execution, access to Linux subsystem, and more complex reverse engineering
 - Sometimes binary blobs are the only method to access a cryptographic method, DRM or hardware device
 - Sometimes the developer wishes to further obfuscate the code by compiling it to native code
- As libraries are native, an application must include multiple implementations
 - One for each architecture
 - A new device may not use applications that lack an implementation for that architecture
 - Implies using portable code that works in multiple architectures (arm, armv7, arm64, x86, x64, ...)

Android binary libraries – Mediacode.apk

- Application contains DEX code and binary blobs
- One version for each architecture
 - armeabi: ARM 32bits no Floating Point
 - mips: MIPS
 - x86: intel X86 32bits
- Libraries export symbols to be used through JNI

- nm -gD lib/x86/librrnad.so | grep JNI

lib

lib/armeabi
lib/armeabi/librrnad.so
lib/armeabi-v7a
lib/armeabi-v7a/librrnad.so
lib/mips
lib/mips/librrnad.so
lib/x86
lib/x86/librrnad.so

Mediacode.apk

Android binary libraries – Mediacode.apk

- Before the binary libraries can be used, Java must load them
 - **System.loadLibrary**: argument is the library name (without lib, architecture or .so)
 - System.load: generic object load. Argument is the full path to the object
 - The JNI_OnLoad method is called automatically (in the lib)
 - Allows automatic setup of data structures and generic initialization
 - May be abused if malware is present
- Without the library, application will crash when external methods are requested



JNI Arguments

- Native methods support arguments from Java code
 - Arguments are pointers to Java structures
 - Must be processed using specific methods, capable of handling the native Java types

- Native methods can also call Java methods, and classes
 - Mainly achieved by the first argument of any JNI method: JNIEnv*

- JNIEnv* is a pointer to a structure with a large number of functions.
 - JNI Methods use it to invoke Java methods and handle Java types

Android binary libraries – Mediacode.apk

- In the java world native methods are declared:
 - With the keyword native
 - Without implementation
- Easy to spot if we have the java or smali code
 - Java: public native String decryptString(String)
 - Smali: .method public native decryptString(Ljava/lang/String;)Ljava/lang/String

Search for text:	
native	
Search definitions of:	Search options:
Class Method Field Code	Case insensitive
Node	Code
<pre> com.umeng.common.util.C0708DeltaUpdate.bspatch(String, String, </pre>	<pre>public static native int bspatch(String str, String str2, String str3);</pre>
<pre> com.umeng.common.util.C0708DeltaUpdate.m1973b(Context) String </pre>	<pre>public static native int bspatch(String str, String str2, String str3);</pre>
<pre> com.umeng.common.util.C0708DeltaUpdate.m1973b(Context) String </pre>	<pre>public static native int bspatch(String str, String str2, String str3);</pre>
<pre>& kxrkn.xiukxrkn.xiu.cmbutd.C0713lglx.m2054a(String) void</pre>	<pre>public static native void m2054a(String str);</pre>
<pre>& kxrkn.xiukxrkn.xiu.cmbutd.C0713lglx.tt2(Context) void</pre>	<pre>public static native void m2054a(String str);</pre>
<pre>& kxrkn.xiukxrkn.xiu.cmbutd.C0713lglx.tt2(Context) void</pre>	<pre>public static native void m2054a(String str);</pre>

JNI Dynamic Linking

- Dynamic linking is done "automagically" as long as the names of the methods in the library follow a fixed template
 - The library is loaded into the JVM and the methods are linked automatically
 - Implies that symbols are present in the library (not stripped)
- Assuming that our hello world app had a class named Worker, loading a method named doWork, the method in the function would be named:

java_pt_ua_deti_hello_Worker_doWork()









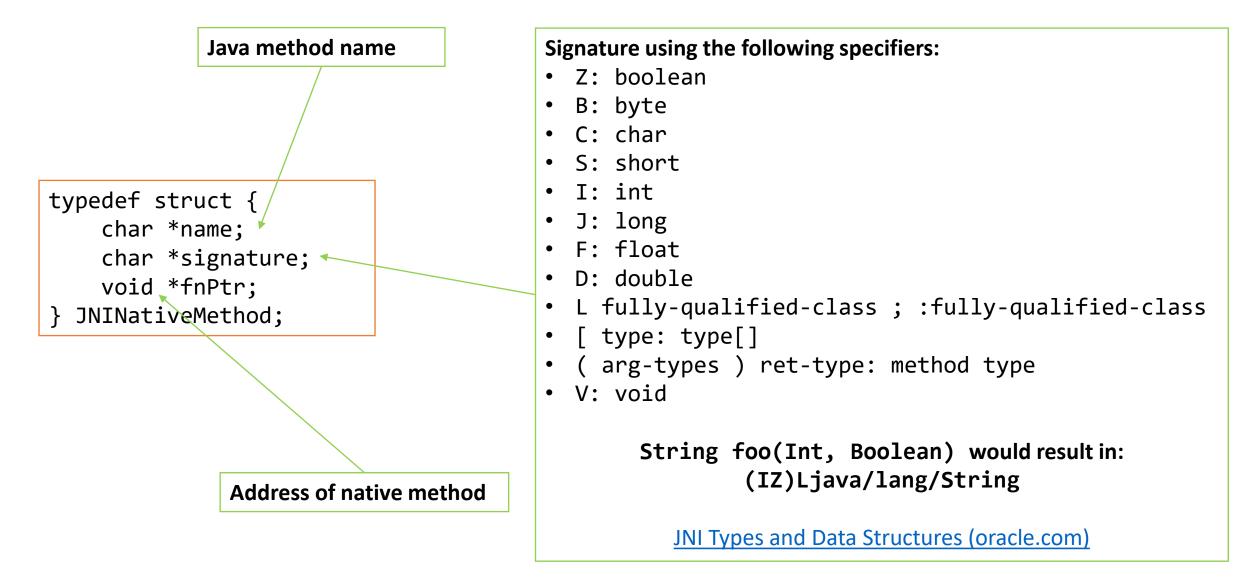
JNI Static Linking

- Linking must be done "manually", by the binary code, before the methods are used
 - Allows methods to have any name (read obfuscation!)
 - A fixed method (JNI_OnLoad) is called after the lib is loaded
 - Library registers the mapping between java methods and native methods using RegisterNatives.
 - Must do this once for each method called.

jint RegisterNatives(JNIEnv *env, jclass clazz, const JNINativeMethod *methods, jint nMethods);

```
typedef struct {
    char *name;
    char *signature;
    void *fnPtr;
} JNINativeMethod;
```

JNI Static Linking



JNI Static Linking

- Reverse engineering of the library blob is the most viable alternative
 - Some symbols must always be available: JNI_OnLoad
 - Remaining symbols usually are available, although they may have obfuscated names

• Process

- Load the library in a tool: ghidra, IDA, BinaryNinja, R2, etc...
- Find the JNI_OnLoad method
- Determine when RegisterNatives is called
- Determine the arguments passed to the function
 - Will allow determining the method mapping and the arguments of each function
 - Actually, the arguments may also help identifying the method

Exercises 1 and 2

Determine which method are actually loaded from the MediaCodec.apk shared libraries.

strings

- Do we have interfaces matching the functions we know to be native?
 - int bspatch(String str, String str2, String str3)
 - -void m2054a(String s) /* or void a(String s) with jadx */

strings lib/x86/librrnad.so |grep "(Ljava/lang/String"

(Ljava/lang/String;)V
(Ljava/lang/String;I)I
(Ljava/lang/String;)I
(Ljava/lang/String;)Ljava/lang/Object;
(Ljava/lang/String;Ljava/lang/String;Ljava/lang/String;Ljava/lang/ClassLoader;)V
<pre>(Ljava/lang/String;)Ljava/lang/Class;</pre>
<pre>(Ljava/lang/String;ZLjava/lang/ClassLoader;)Ljava/lang/Class;</pre>
<pre>(Ljava/lang/String;Ljava/lang/String;)Landroid/content/Intent;</pre>
<pre>(Ljava/lang/String;Ljava/lang/String;)Ljava/lang/String;</pre>
<pre>(Ljava/lang/String;)Ljava/lang/String;</pre>
(Ljava/lang/String;)Ljavax/crypto/SecretKeyFactory;
<pre>(Ljava/lang/String;)Ljavax/crypto/Cipher;</pre>

nm

- Do we have dynamic linking?
- Let's look for methods following the known pattern

- nm -gD lib/x86/librrnad.so |grep java_ -None...
- Conclusion
 - We have artifacts pointing to Java types
 - We do not have indication of Dynamic Linking

ghidra

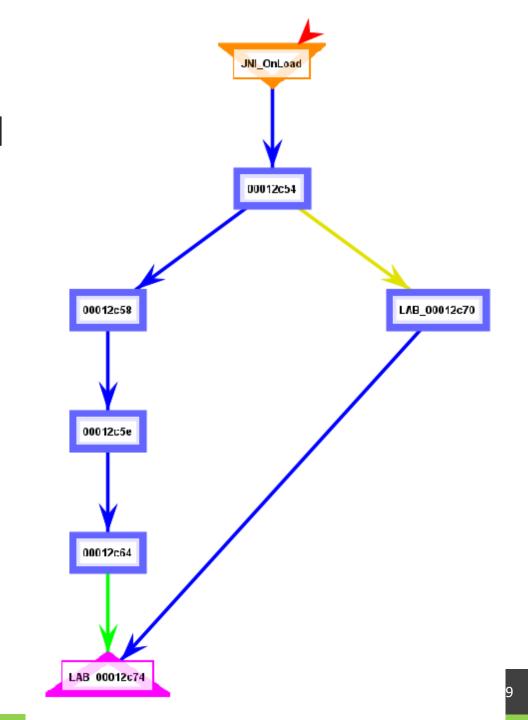
- Open ghidra
- Create a new project
- Load a library
 - I loaded all and selected ARMEABI
- Several interesting functions discovered
 - JNI_OnLoad
 - registerNatives, registerNativeMethods
 - FUN_00011230, FUN_000270, FUN_11290, FUN_112b4
 - native_setAppKey
- Coherent with Static Linking
- Explore the functions, exports, Classes, etc... lots of info



ghidra

- Graph -> Block Flow from JNI_OnLoad
- Decompile JNI_OnLoad

```
2 undefined8 JNI_OnLoad(int *param_1, undefined4 param_2, undefined4 param_3)
 3
 4
 5
     int iVarl;
 6
     uint uVar2;
 7
     JNIEnv *local c;
 8
     undefined4 uStack8;
 9
     local_c = (_JNIEnv *)0x0;
10
11
     uStack8 = param_3;
12
     iVarl = (**(code **)(*param 1 + 0x18))(param 1, clocal c, 0x10004);
13
     if (iVarl == 0) {
14
     iData(local c);
15
      iVarl = registerNatives(local_c);
16
      uVar2 = -(uint)(iVar1 == 0) | 0x10004;
17
     1
18
     else {
19
       uVar2 = 0xfffffff;
20
21
     return CONCAT44(param 1,uVar2);
22
23
```



JNI_OnLoad

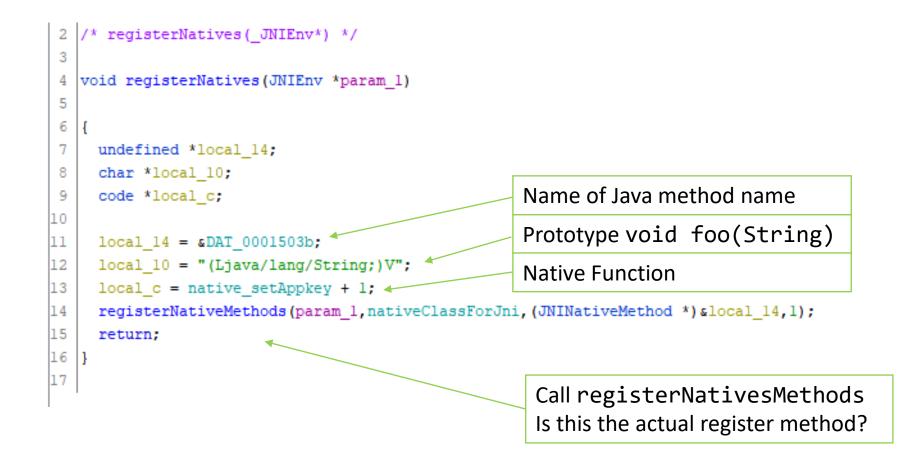
```
2 undefined8 JNI OnLoad(int *param 1, undefined4 param 2, undefined4 param 3)
 3
 4
 5
     int iVarl;
 6
     uint uVar2;
 7
     JNIEnv *local c;
 8
     undefined4 uStack8;
 9
10
     local_c = (_JNIEnv *)0x0;
     uStack8 = param 3;
11
12
     iVarl = (**(code **)(*param 1 + 0x18))(param 1,&local c,0x10004);
13
     if (iVar1 == 0) {
     iData(local c);
14
                                                                     Call registerNatives
15
     iVarl = registerNatives(local_c); <----</pre>
      uVar2 = - (uint) (iVar1 == 0) | 0x10004;
16
17
     }
18
     else {
19
      uVar2 = 0xfffffff;
20
21
     return CONCAT44(param_1,uVar2);
22
23
```

JNI_OnLoad: ghidra with a JNI GDT and retyping

 Loading the jni_all.gdt, and retyping the variables, allows resolution of symbols, such as the FindClass.

```
2 undefined8 JNI OnLoad (JNIEnv *param 1, undefined4 param 2, undefined4 param 3)
 3
 4
     jclass p Varl;
 5
 6
     int iVar2;
 7
     uint uVar3;
     JNIEnv *local c;
 8
 9
     undefined4 uStack8;
10
11
     local c = (JNIEnv *)0x0;
     uStack8 = param 3;
12
13
     p Varl = (*(*param l)->FindClass)(param l, (char *) clocal c);
14
     if (p_Varl == (jclass)0x0) {
15
      iData(( JNIEnv *)local c);
16
      iVar2 = registerNatives(( JNIEnv *)local c);
       uVar3 = - (uint) (iVar2 == 0) | 0x10004;
17
18
19
     else {
       uVar3 = 0xffffffff;
20
21
22
     return CONCAT44 (param 1, uVar3);
23
24
```

registerNatives



registerNativeMethods



Web and Hybrid applications



Why not Native apps?

- Native Apps are not that good (or not always that good)
 - Have low Code Reusability
 - Require more development and maintenance
 - Requires designers and developers' experts on multiple architectures
 - Have low upgrade flexibility
- Once was the traditional way of developing applications
 - Currently being surpassed by web and hybrid applications
- From a RE perspective, the toolset and languages are very different
 - More complex to analyze
 - Better commonly available obfuscators

Web apps

- Use standard web technologies (HTML, CSS, Javascript)
- Especially since HTML5 allowed:
 - Advanced UI components
 - Access to media types and sources
 - Access to geolocation
 - Access to local storage
- Look like a standard application (present an Icon)
- Completely different stack
 - Standalone Mobile Web Browser

Hybrid apps

- Combine both worlds: Native and Web
 - a thin Java application with a Web application

• Most commonly:

- Web for the interface
- Java for the application backend
- Custom Interface connecting both levels
- Installable from the store and indistinguishable from native apps

- As devices are more powerful, these are becoming very common

Typical frameworks

Most Popular

Platforms for

Development

Hybrid A

Ionic When it comes to building hybrid apps, Ionic mobile app development framework counts to be the best to do the job. TCATECHNOLOGIE

React Native

React Native is among the best mobile app frameworks that work great on Android and iOS both.

Flutter

Flutter is a bit of a complex framework compared to the other two. It uses Dart coding language for the app development and hence,

jQuery Mobile

jQuery is one of the most popular and easy to work upon mobile app frameworks.

Native Script

Native Script is increasingly getting popular for mobile app development in 2020.

www.tcatechnologies.com

RE Perspective

- Most frameworks use JS, but sometimes with custom VMs
- Packaging consists of adding the application JS code, HTML, styles and remaining resources
 - May use a bundle, including all resources
 - May leave resources bare in the APK
 - May use binary libs with obfuscated code, but frequently they are just plugins for native functions

• Code is frequently obfuscated

- An inheritance of the JS obfuscators available
- Code may be compiled to an intermediate representation
 - Decompilers are not that robust as the ones for Java
- RE support is lacking...

IONIC

- Runs on the Apache Cordova infrastructure
 - Framework implemented in Java
 - Application presented through a Web View

- Actual application is a webpage in the assets/www directory
 - Cordova Plugins in www/plugins
 - Implemented in JS, communicating with main framework through interface

• Framework is event driver with actions activated on interactions

IONIC

- Every file contains a single line
 - Minified code
 - Pushing logic, or a handler

- Index.html as the entry point
- Workflow:
 - Beautify code and extract information
 - Launching Cordova on local PC
 - Inspection through browser
 - Dynamic Analysis

102-es2015.51371bd9617aa978dfbf.js 103-es5.fb98cd61696ba64d028d.js 103-es2015.fb98cd61696ba64d028d.js 104-es5.9e7b364d4c5cc3c37878.js 104-es2015.9e7b364d4c5cc3c37878.js 105-es5.b56638b78b99f52128b9.js 105-es2015.b56638b78b99f52128b9.js 106-es5.77dd521666c08820e751.js 106-es2015.77dd521666c08820e751.js common-es5.1cc40e9932f563dd10cf.js common-es2015.1cc40e9932f563dd10cf.js cordova.22d0b106f4dfd80eb9b7.js cordova.js cordova_plugins.js index.html main-es5.6e96f9da3b0f73cbb0ed.js main-es2015.6e96f9da3b0f73cbb0ed.js polyfills-es5.121ee1733fe637c198be.js polyfills-es2015.4c8fdf27194d9c6ebca4.js runtime-es5.8b23a06649f90db185a8.js runtime-es2015.8b23a06649f90db185a8.js styles.d25dc14f6bfcbba633d7.css App ionfits.apk

IONIC

```
(window.webpackJsonp = window.webpackJsonp || []).push([
         [3], {
             a4YZ: function(t, e, n) {
                 "use strict";
                 n.r(e), n.d(e, "createSwipeBackGesture", (function() {
                     return a
                 }));
                 var r = n("AzGJ"),
                     a = function(t, e, n, a, i) \{
10
                          var o = t.ownerDocument.defaultView;
11
                          return Object(r.createGesture)({
12
                              el: t,
13
                              gestureName: "goback-swipe",
14
                              gesturePriority: 40,
15
                              threshold: 10,
16
                              canStart: function(t) {
17
                                  return t.startX <= 50 && e()</pre>
18
                              },
19
                              onStart: n,
20
                              onMove: function(t) {
21
                                  a(t.deltaX / o.innerWidth)
22
                              },
23
                              onEnd: function(t) {
24
                                  var e = o.innerWidth,
25
                                      n = t.deltaX / e,
26
                                      r = t.velocityX,
27
                                      a = r >= 0 \&\& (r > .2 || t.deltaX > e / 2),
28
                                      c = (a ? 1 - n : n) * e,
29
                                      u = 0;
30
                                  if (c > 5) {
31
                                      var s = c / Math.abs(r);
32
                                      u = Math.min(s, 540)
33
34
                                  i(a, n <= 0 ? .01 : n, u)
36
                          })
37
                      }
38
39
40
     ]);
```

App ionfits.apk

Flutter

• UI from Google based on the Dart Language

- Compiled under the scope of the Dart VM (<u>https://github.com/dart-lang/sdk</u>)
- Designed as a dual purpose framework: Web and Mobile
- With Native and Web components
 - In mobile devices, Flutter is compiled to a native object (libapp.so)
- As good reference, check: <u>https://mrale.ph/dartvm/</u>

Two deployment flavors

- AOT: Ahead of Time the most frequent as a bytecode for the Dart VM
- JIT: Just in Time for debug builds, interpreted from Source Code

• Project structure:

- Small java shim to load the actual code
- Framework in libfutter.so
- Application in another .so libapp.so (yes, an ELF!)
 - Actually, it contains a snapshot of the VM to be loaded

From a RE perspective

- Flutter compiles Dart to native assembly in a single bundle
 - Internal formats are not publicly known in detail
- By default there is no obfuscation or encryption
 - However the formats are not known
- Flutter applications are difficult to reverse engineer
 - Good for intellectual property
- Some tools start to scratch the surface (mostly extract information from libapp.so), extracting information
 - <u>https://github.com/mildsunrise/darter</u>
 - <u>https://github.com/rscloura/Doldrums</u>

Flutter: Flutter-Weather

- Simple application showing weather info
 - <u>https://github.com/1hanzla100/flutter-weather</u>
- Follows typical structure
 - 2 .so: Framework and App for multiple archs
- Current tools extract classes from VM snapshot, but there is little similarity with original code
 Lib/x86_64/libapp.so

lib

<u>lib</u>/arm64-v8a lib/arm64-v8a/libapp.so lib/arm64-v8a/libflutter.so lib/armeabi-v7a lib/armeabi-v7a/libapp.so lib/armeabi-v7a/libflutter.so lib/x86 64 lib/x86 64/libapp.so

lib/x86_64/libapp.so: ELF 64-bit LSB pie executable, x86-64, version 1 (SYSV),
 dynamically linked, BuildID[md5/uuid]=409a650592e15d744a33d6a1bdbaa652, strip
 ped